Information (17:00), June 12, 2020

To All Missions (Embassies, Consular posts and International Organizations in Japan)

Report on the discharge record and the seawater monitoring results at Fukushima Daiichi Nuclear Power Station until March

The Ministry of Foreign Affairs wishes to provide all international Missions in Japan with a report on the discharge record and seawater monitoring results with regard to groundwater pumped from the subdrain and groundwater drain systems, as well as, bypassing groundwater pumped until the month of March at Fukushima Daiichi Nuclear Power Station (NPS).

1. Summary of decommissioning and contaminated water management

In March, the summary of monthly progress on decommissioning and contaminated water management of TEPCO's Fukushima Daiichi NPS was issued shown in Appendix 1. For more information, please see the following URL: <u>https://www.meti.go.jp/english/earthquake/nuclear/decommissioning/pdf/mp202003.p</u> <u>df</u>

2. Subdrain and Groundwater Drain Systems

Until March, purified groundwater pumped from the subdrain and groundwater drain systems was discharged on the dates shown in Appendix 2. Prior to every discharge, an analysis on the quality of the purified groundwater to be discharged was conducted by Tokyo Electric Power Company (TEPCO) and the results were announced.

All the test results until March have confirmed that the radiation levels of sampled water were substantially below the operational targets set by TEPCO (these operational targets are well below the density limit specified by the Reactor Regulation). The results of these analyses were also confirmed by third-party organization (Tohoku Ryokka Kankyohozen Co.).

In addition, TEPCO and Japan Atomic Energy Agency (JAEA), at the request of the Government of Japan, regularly conduct more detailed analyses on the purified groundwater. The results of JAEA's latest analyses confirmed that TEPCO's analyses were accurate and verified that the radiation levels of sampled groundwater was substantially below the operational target (see Appendix 3). Moreover, TEPCO publishes the results of analyses conducted on seawater sampled during the discharge operation at the nearest seawater sampling post from the discharge point (see Appendix 4). The results show that the radiation levels of seawater remain lower than the density limit specified by the Reactor Regulation and significant change in the radioactivity has not been observed.

3. Groundwater Bypassing

Until March, the pumped bypassing groundwater was discharged on the dates shown in Appendix 5. Prior to every discharge, an analysis on the quality of the groundwater to be discharged was conducted by TEPCO and the results were announced.

All the test results until March have confirmed that the radiation levels of sampled water were substantially below the operational targets set by TEPCO (these operational targets are well below the density limit specified by the Reactor Regulation). The results of these analyses were also confirmed by Japan Chemical Analysis Center.

In addition, TEPCO and JAEA, at the request of the Government of Japan, regularly conduct more detailed analyses on the groundwater. The results of JAEA's latest analyses confirmed that TEPCO's analyses were accurate and verified that the radiation levels of the sampled groundwater were substantially below the operational target (see Appendix 6).

Moreover, TEPCO publishes analysis results on seawater sampled during the discharge operation at the nearest seawater sampling post from the discharge point (see Appendix 7). The result shows that the radiation levels in seawater remain lower than the density limit specified by the Reactor Regulation and significant change in the radioactivity has not been observed. The analysis had been conducted once a month until March 2017. Since April 2017, it is conducted four times a year because there has been no significant fluctuation in the concentration of radioactive materials in the sea water, and no influence on the surrounding environment has been confirmed.

The sampling process for analyses conducted this month is the same as the one conducted in the information disseminated last month. Results of the analyses are shown in the attached appendices:

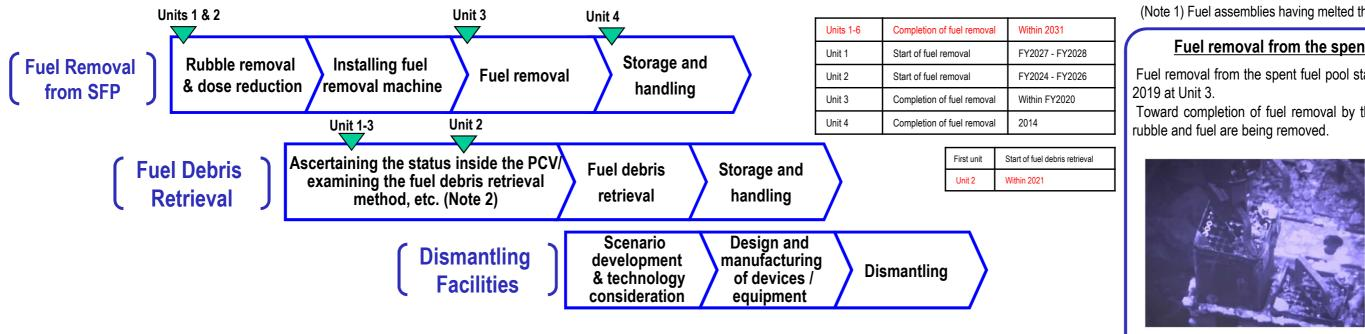
(For further information, please contact TEPCO at (Tel: 03-6373-1111) or refer to the TEPCO's website:

http://www.tepco.co.jp/en/nu/fukushima-np/handouts/index-e.html)

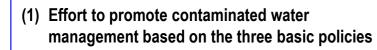
Contact: International Nuclear Cooperation Division, Ministry of Foreign Affairs, Tel 03-5501-8227

Main decommissioning work and steps

Fuel removal from the spent fuel pool was completed in December 2014 at Unit 4 and started from April 15, 2019 at Unit 3. Dust density in the surrounding environment is being monitored and work is being implemented with safety first. Work continues sequentially toward the start of fuel removal from Units 1 and 2 and debris (Note 1) retrieval from Units 1-3.



Contaminated water management proceeds with the following three efforts:



1. "Remove" the source of water contamination

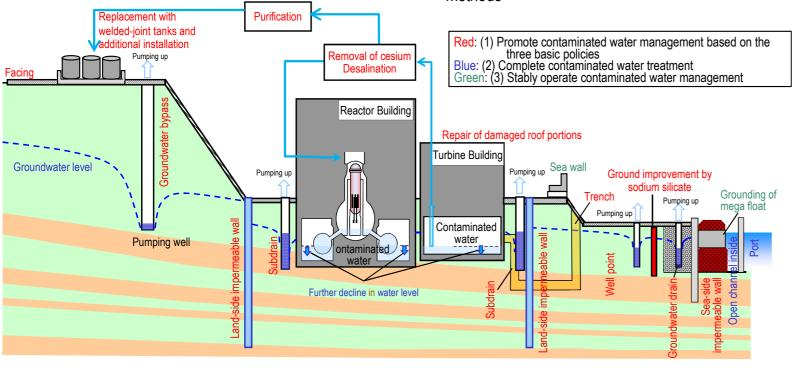
3. "Retain" contaminated water from leakage

2. "Redirect" fresh water from contaminated areas

[Three basic policies]

(2) Effort to complete contaminated water treatment

- 4. Treatment of contaminated water in buildings
- 5. Measures to remove α-nuclide and reduce the density in contaminated water
- 6. Measures to alleviate the radiation dose of Zeolite sandbags in the Process Main Building and High Temperature Incinerator Building and examination of safe management methods



(3) Effort to stably operate contaminated water management

- 7. Planning and implementing necessary measures to prepare for large-scale disasters such as tsunami and heavy rain
- 8. Periodically inspecting and updating facilities to maintain the effect of contaminated water management going forward
- 9. Examining additional measures as required, with efforts to gradually expand the scale of fuel debris retrieval in mind

(1) Effort to promote contaminated water management based on the three basic policies

- and stored in welded-joint tanks.
- 170 m³/day (in FY2018).
- Measures continue to be implemented to further suppress the generation of contaminated water to approx. 150 m³/day within FY2020 and 100 m³/day or less within 2025.

(2) Effort to complete contaminated water treatment

- determined and treatment methods examined.
- contaminated water there will be reduced from that at the end of 2020 during the period FY2022 2024.

Building, measures to reduce the radiation dose are being examined toward stabilization.

(3) Effort to stably operate contaminated water management

planned.

(Note 1) Fuel assemblies having melted through in the accident.

Fuel removal from the spent fuel pool

Fuel removal from the spent fuel pool started from April 15,

Toward completion of fuel removal by the end of FY2020,

Fuel removal (April 15, 2019)

Strontium-treated water from other equipment is being re-treated in the multi-nuclide removal equipment (ALPS)

Multi-layered contaminated water management measures, including land-side impermeable walls and subdrains, have stabilized the groundwater at a low level. The increased amount of contaminated water generated during rainfall is being suppressed by repairing damaged portions of building roofs, facing onsite, etc. Through these measures, the generation of contaminated water was reduced from approx. 540 m³/day (in May FY2014) to approx.

Contaminated water levels in buildings declined as planned and connected parts between Units 1 and 2 and Units 3 and 4 were separated. For a-nuclide detected as the decline in water levels progressed, characteristics are being

Treatment of contaminated water in buildings will be completed within 2020, excluding Unit 1-3 Reactor Buildings, Process Main Building and High Temperature Incinerator Building. For Reactor Buildings, the amount of

For Zeolite sandbags on the basement floors of the Process Main Building and High Temperature Incinerator

To prepare for tsunamis, measures are being implemented including closing openings of buildings, installing sea walls and transferring and grounding the mega float. For heavy rain, sandbags are being installed to suppress direct inflow into buildings while work to enhance drainage channels and other measures are being implemented as

Removed fuel (assemblies) 119/566 (As of March 27, 2020)

Progress Status and Future Challenges of the Mid-and-Long-Term Roadmap toward Decommissioning of TEPCO Holdings Fukushima Daiichi Nuclear Power Station (Outline)

Progress status

- The temperatures of the Reactor Pressure Vessel (RPV) and Primary Containment Vessel (PCV) of Units 1-3 have been maintained within the range of approx. 15-25°C^{*1} over the past month. There was no significant change in the density of radioactive materials newly released from Reactor Buildings into the air*2. It was concluded that the comprehensive cold shutdown condition had been maintained.
- The values varied somewhat, depending on the unit and location of the thermometer.
- * 2 In February 2020, the radiation exposure dose due to the release of radioactive materials from the Unit 1-4 Reactor Buildings was evaluated at less than 0.00005 mSv/year at the site boundary. The annual radiation dose from natural radiation is approx. 2.1 mSv/year (average in Japan).

Preparation of the Unit 2 Reactor Building south side Completion of installing the Unit 1 SFP gate cover toward installing a gantry for fuel removal Before removing the falling roof on the south side of the Reactor Building operating floor, measures are being implemented to prevent rubble falling on the spent fuel pool (SFP) and As part of work to install a gantry for fuel removal from the SFP. reduce risks. On March 18, the SFP gate cover was installed, reducing the risks of the water preparation on the south side of the Unit 2 Reactor Building is level declining due to gate misaligning or damaging if the roof steel frame falls on the SFP underway, including completing the dismantling, except for a gate. After creating a necessary work space by removing small rubble around the SFP, the portion of the common boiler building. From April, preparation of SFP cover, fuel-handling machine support and overhead crane support will be sequentially the south side yard, such as removing buried objects, will start installed. before ground improvement work. <Outline of overall measures to Blowout panel (closed) Cover for fuel removal Operating floor Removed fuel (assemblies)*1 Front chamber Dome roof Removed fuel (assemblies) 119/566 Fuel-handling **1535**/1535^{*2} Windbreak machine Crane Spent Fuel Pool (As of March 27, 2020) fence (Fuel removal completed FHM girder (SFP) Shield on December 22, 2014) Primary X containme 615 steel fram Vessel (PCV) 392 200000000000 Water Water Water iniectio iniectio Reactor iniectior COVER Pressure Vessel (RPV) side Fuel debris **1568**/1568 Unit 4^{* 2} Including two new fue *1 Fuel assemblies stored in the rack of the common pool Unit 2 Unit 3 Reactor Building (R/B) Unit 1 assemblies removed first in 201

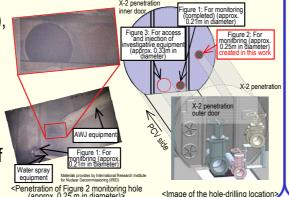
Creation of the second of three inner door holes

to construct the Unit 1 access route

As part of work to investigate the inside of the Unit 1 primary containment vessel (PCV), an access route is being constructed. Work to create the second hole (approx. 0.25 m in diameter: Figure 2) was completed on March 12. In parallel

with preparatory work to create the last hole (approx. 0.33 m in diameter: Figure 3), pre-investigation by inserting a camera from the completed hole will start from mid-April; if possible before cutting obstacles inside the PCV.

Construction of an access route continues with safety first toward starting the inner investigation in the second half of FY2020.



Confirmation of the surface dose rate of activated carbon sandbags

Samples were also taken from activated carbon sandbags in addition to high radiation-dose Zeolite sandbags identified on the basement floor of the Process Main Building. The sample particles were several millimeters or so in diameter and with a surface dose of approx. 0.025 mSv/h, which was lower than the value of sample particles from Zeolite sandbags (several millimeters or so in diameter and with a surface dose of approx. 1.3 mSv/h) by

two orders of magnitude. Samples will be analyzed and measures to reduce the dose of Zeolite and other sandbags and the following stabilization measures will examined. <sampled particle

Creation of the "Mid-and-Long-Term **Decommissioning Action Plan 2020**

The"Mid-and-Long-Term Decommissioning Action Plan 2020" was created for indicating the main work processes involved in decommissioning as a whole, in order to achieve the goals laid out in the Mid-and-Long-Term Road-map and the NRA Risk Map. Under the basic principle of "coexistence of reconstruction and decommissioning", TEPCO aspires to carefully communicate about the future prospects of decommissioning in an easy-tounderstand manner, so as to proceed with decommissioning while obtaining the understanding of the region and the people. Moreover, the initiatives undertaken during the work of decommissioning the Fukushima Daiichi Nuclear Power Station are unprecedented in the world, and hence, TEPCO will revise this plan regularly in accordance with the progress made and the challenges faced, as TEPCO systematically proceeds with safe and stable decommissioning.

Steady progress in Unit 3 fuel and rubble removal

Fuel and rubble removal proceeded as planned. As of March 27, 119 fuel assemblies had been removed.

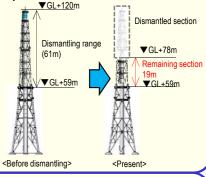
From March 30, fuel and rubble removal will be temporarily suspended due to a legal inspection of cranes and fuel-handling machine and replacement of rack at the common pool. The removal work will resume from June.

Work continues with safety first toward completing the fuel removal by the end of FY2020.

Dismantling for the 16th block of the Unit 1/2 exhaust stack

The Unit 1/2 exhaust stack was divided into 23 blocks for dismantling. By March 22, dismantling had been completed up to the 16th block.

Work continues with safety first toward completing the dismantling in early May.



Results of analyses on the quality of the purified groundwater pumped from the subdrain and groundwater drain systems at Fukushima Daiichi NPS (made available by TEPCO prior to discharge)

		Analytical body			
Date of sampling	Detected				
*Date of discharge	nuclides	TEPCO	Third-party		
		TEFCO	organization		
	Cs-134	ND (0.52)	ND (0.59)		
March 26 th , 2020	Cs-137	ND (0.74)	ND (0.76)		
*Discharged on March 31 st	Gross β	ND (1.9)	ND (0.34)		
	H-3	730	790		
	Cs-134	ND (0.52)	ND (0.61)		
March 26 th , 2020	Cs-137	ND (0.60)	ND (0.45)		
*Discharged on March 31 st	Gross β	ND (1.9)	ND (0.31)		
	H-3	810	840		
	Cs-134	ND (0.62)	ND (0.77)		
March 25 th , 2020	Cs-137	ND (0.63)	ND (0.62)		
*Discharged on March 30 th	Gross β	ND (1.9)	ND (0.34)		
March 30	H-3	850	940		
	Cs-134	ND (0.54)	ND (0.68)		
March 25 th , 2020	Cs-137	ND (0.63)	ND (0.62)		
*Discharged on March 30 th	Gross β	ND (1.9)	ND (0.32)		
March 50	H-3	860	890		
	Cs-134	ND (0.71)	ND (0.64)		
March 24 th , 2020	Cs-137	ND (0.75)	ND (0.56)		
*Discharged on March 29 th	Gross β	ND (0.66)	ND (0.33)		
imarch 29 th	H-3	910	1,000		
	Cs-134	ND (0.60)	ND (0.61)		
March 15 th , 2020	Cs-137	ND (0.63)	ND (0.62)		
*Discharged on March 20 th	Gross β	ND (0.71)	ND (0.33)		
Warch 20"	H-3	900	1,000		
	Cs-134	ND (0.81)	ND (0.55)		
March 13 th , 2020	Cs-137	ND (0.68)	ND (0.62)		
*Discharged on	Gross β	ND (1.6)	ND (0.32)		
March 18 th	H-3	770	870		

(Unit: Bq/L)

	Cs-134	ND (0.78)	ND (0.57)
March 12 th , 2020	Cs-137	ND (0.85)	ND (0.56)
*Discharged on March 17 th	Gross β	ND (1.9)	ND (0.30)
March 17"	H-3	980	1,100
	Cs-134	ND (0.59)	ND (0.64)
March 10 th , 2020	Cs-137	ND (0.63)	ND (0.69)
*Discharged on March 15 th	Gross β	ND (0.61)	ND (0.31)
	H-3	920	1,000
	Cs-134	ND (0.89)	ND (0.53)
March 8 th , 2020	Cs-137	ND (0.71)	ND (0.53)
*Discharged on March 13 th	Gross β	ND (2.0)	ND (0.33)
	H-3	1,100	1,100
	Cs-134	ND (0.52)	ND (0.55)
March 7 th , 2020	Cs-137	ND (0.60)	ND (0.59)
*Discharged on March 12 th	Gross β	ND (2.0)	ND (0.30)
	H-3	840	930
	Cs-134	ND (0.62)	ND (0.57)
March 2 nd , 2020	Cs-137	ND (0.74)	ND (0.64)
*Discharged on March 7 th	Gross β	ND (0.72)	ND (0.34)
	H-3	630	680
	Cs-134	ND (0.62)	ND (0.64)
February 29 th , 2019	Cs-137	ND (0.60)	ND (0.59)
*Discharged on March 5 th	Gross β	ND (2.0)	ND (0.30)
March 5	H-3	660	700
	Cs-134	ND (0.48)	ND (0.57)
February 27 th , 2020	Cs-137	ND (0.68)	ND (0.62)
*Discharged on March 3 rd	Gross β	ND (0.56)	ND (0.31)
March 3"	H-3	640	670
	Cs-134	ND (0.63)	ND (0.62)
February 25 th , 2020	Cs-137	ND (0.70)	ND (0.64)
*Discharged on	Gross β	ND (1.9)	ND (0.33)
March 1 st	H-3	560	600
	Cs-134	ND (0.62)	ND (0.60)
February 23 rd , 2020	Cs-137	ND (0.65)	ND (0.59)
*Discharged on	Gross β	ND (1.9)	ND (0.35)
February 28 th	H-3	600	650
	Cs-134		
February 21 st , 2020		ND (0.56)	ND (0.54)
-	Cs-137	ND (0.65)	ND (0.62)
*Discharged on February 26 th	Gross β	ND (1.6)	ND (0.31)
	H-3	580	620

	Cs-134	ND (0.58)	ND (0.66)
February 20 th , 2020	Cs-137	ND (0.78)	ND (0.83)
*Discharged on	Gross β	ND (1.9)	ND (0.34)
February 25 th	H-3	520	570
	Cs-134	ND (0.63)	ND (0.83)
February 19 th , 2020	Cs-137	ND (0.63)	ND (0.77)
*Discharged on	Gross β	ND (2.0)	ND (0.28)
February 24 th	H-3	560	610
	Cs-134	ND (0.64)	ND (0.51)
February 19 th , 2020	Cs-137	ND (0.82)	ND (0.62)
*Discharged on	Gross β	ND (2.0)	ND (0.31)
February 24 st	H-3	720	770
	Cs-134	ND (0.49)	ND (0.73)
February 17 th , 2020	Cs-137	ND (0.63)	ND (0.53)
*Discharged on February 22 nd	Gross β	ND (0.65)	ND (0.33)
February 22 th	H-3	850	920
	Cs-134	ND (0.64)	ND (0.77)
February 16 th , 2020	Cs-137	ND (0.58)	ND (0.62)
*Discharged on	Gross β	ND (2.1)	ND (0.32)
February 21 th	H-3	790	860
	Cs-134	ND (0.54)	ND (0.83)
February 15 th , 2020	Cs-137	ND (0.75)	ND (0.62)
*Discharged on February 20 th	Gross β	ND (2.0)	ND (0.34)
Pebruary 20	H-3	720	760
Falamiani (4th 0000	Cs-134	ND (0.40)	ND (0.54)
February 14 th , 2020	Cs-137	ND (0.68)	ND (0.59)
*Discharged on February 19 th	Gross β	ND (1.8)	ND (0.29)
	H-3	670	710
	Cs-134	ND (0.54)	ND (0.68)
February 13 th , 2020	Cs-137	ND (0.63)	ND (0.64)
*Discharged on February 18 th	Gross β	ND (2.0)	ND (0.34)
rebidary to	H-3	750	810
-	Cs-134	ND (0.58)	ND (0.81)
February 12 th , 2020	Cs-137	ND (0.53)	ND (0.74)
*Discharged on February 17 th	Gross β	ND (1.7)	ND (0.33)
	H-3	740	810
	Cs-134	ND (0.48)	ND (0.64)
February 11 th , 2020	Cs-137	ND (0.63)	ND (0.71)
*Discharged on February 16 th	Gross β	ND (1.9)	ND (0.33)
repruary 16"	H-3	700	750

— .	Cs-134	ND (0.58)	ND (0.64)
February 10 th , 2019	Cs-137	ND (0.58)	ND (0.80)
*Discharged on	Gross β	ND (1.7)	0.45
February 15 th	H-3	660	720
	Cs-134	ND (0.44)	ND (0.67)
February 9 th , 2019	Cs-137	ND (0.53)	ND (0.45)
*Discharged on February 14 th	Gross β	ND (0.58)	ND (0.37)
reditialy 14	H-3	610	660
	Cs-134	ND (0.76)	ND (0.61)
January 31 st , 2019	Cs-137	ND (0.58)	ND (0.64)
*Discharged on February 5 th	Gross β	ND (1.9)	ND (0.34)
r obraary o	H-3	910	960
L coth co (c	Cs-134	ND (0.68)	ND (0.64)
January 28 th , 2019	Cs-137	ND (0.58)	ND (0.49)
*Discharged on February 2 nd	Gross β	ND (1.9)	ND (0.33)
	H-3	970	1,100
	Cs-134	ND (0.48)	ND (0.59)
January 27 th , 2019	Cs-137	ND (0.53)	ND (0.67)
*Discharged on February 1 st	Gross β	ND (1.9)	ND (0.35)
T Oblidary T	H-3	1,200	1,200
	Cs-134	ND (0.62)	ND (0.60)
February 23 rd , 2020	Cs-137	ND (0.65)	ND (0.59)
*Discharged on February 28 th	Gross β	ND (1.9)	ND (0.35)
i ebidary 20	H-3	600	650
	Cs-134	ND (0.56)	ND (0.54)
February 21 st , 2020	Cs-137	ND (0.65)	ND (0.62)
*Discharged on	Gross β	ND (1.6)	ND (0.31)
February 26 th	H-3	580	620
	Cs-134	ND (0.58)	ND (0.66)
February 20 th , 2020	Cs-137	ND (0.78)	ND (0.83)
*Discharged on	Gross β	ND (1.9)	ND (0.34)
February 25 th	H-3	520	570
	Cs-134	ND (0.63)	ND (0.83)
February 19 th , 2020	Cs-137	ND (0.63)	ND (0.77)
*Discharged on	Gross β	ND (0.03)	ND (0.28)
February 24 th	H-3	560	610
	Cs-134		
February 19 th , 2020		ND (0.64)	ND (0.51)
*Discharged on	Cs-137	ND (0.82)	ND (0.62)
February 24 st	Gross β	ND (2.0)	ND (0.31)
	H-3	720	770

	Cs-134	ND (0.49)	ND (0.73)
February 17 th , 2020	Cs-137	ND (0.63)	ND (0.53)
*Discharged on	Gross β	ND (0.65)	ND (0.33)
February 22 nd	H-3	850	920
	Cs-134	ND (0.64)	ND (0.77)
February 16 th , 2020	Cs-137	ND (0.58)	ND (0.62)
*Discharged on	Gross β	ND (2.1)	ND (0.32)
February 21 th	H-3	. ,	860
	-	790	
February 15 th , 2020	Cs-134	ND (0.54)	ND (0.83)
-	Cs-137	ND (0.75)	ND (0.62)
*Discharged on February 20 th	Gross β	ND (2.0)	ND (0.34)
	H-3	720	760
February 14 th , 2020	Cs-134	ND (0.40)	ND (0.54)
-	Cs-137	ND (0.68)	ND (0.59)
*Discharged on February 19 th	Gross β	ND (1.8)	ND (0.29)
-	H-3	670	710
February 13 th , 2020	Cs-134	ND (0.54)	ND (0.68)
repluary 15 th , 2020	Cs-137	ND (0.63)	ND (0.64)
*Discharged on February 18 th	Gross β	ND (2.0)	ND (0.34)
r obradily ro	H-3	750	810
—	Cs-134	ND (0.58)	ND (0.81)
February 12 th , 2020	Cs-137	ND (0.53)	ND (0.74)
*Discharged on February 17 th	Gross β	ND (1.7)	ND (0.33)
	H-3	740	810
	Cs-134	ND (0.48)	ND (0.64)
February 11 th , 2020	Cs-137	ND (0.63)	ND (0.71)
*Discharged on February 16 th	Gross β	ND (1.9)	ND (0.33)
February To"	H-3	700	750
	Cs-134	ND (0.58)	ND (0.64)
February 10 th , 2019	Cs-137	ND (0.58)	ND (0.80)
*Discharged on	Gross β	ND (1.7)	0.45
February 15 th	H-3	660	720
	Cs-134	ND (0.44)	ND (0.67)
February 9 th , 2019	Cs-137	ND (0.53)	ND (0.45)
*Discharged on	Gross β	ND (0.58)	ND (0.37)
February 14 th	H-3	610	660
	Cs-134	ND (0.76)	ND (0.61)
January 31 st , 2019	Cs-137	ND (0.58)	ND (0.64)
*Discharged on	Gross β	ND (1.9)	ND (0.34)
February 5 th	H-3	910	960

	Cs-134	ND (0.68)	ND (0.64)
January 28 th , 2019	Cs-137	ND (0.58)	ND (0.49)
*Discharged on February 2 nd	Gross β	ND (1.9)	ND (0.33)
T Coludiy 2	H-3	970	1,100
	Cs-134	ND (0.48)	ND (0.59)
January 27 th , 2019	Cs-137	ND (0.53)	ND (0.67)
*Discharged on February 1 st	Gross β	ND (1.9)	ND (0.35)
Tebruary T	H-3	1,200	1,200

- * * ND: represents a value below the detection limit; values in () represent the detection limit.
- * In order to ensure the results, third-party organizations have also conducted an analysis and verified the radiation level of the sampled water.
- * Third-party organization : Tohoku Ryokka Kankyohozen Co., Ltd

Result of detailed analyses conducted by TEPCO, JAEA, and Japan Chemical Analysis Center (In order to confirm the validity of analysis, the Government of Japan also requests JAEA; and TEPCO requests Japan Chemical Analysis Center to conduct independent analyses)

				(Unit: Bq/L)	
	Detected	Analytical body			
Date of sampling	Detected nuclides	JAEA	TEPCO	Japan Chemical Analysis Center	
	Cs-134	ND (0.0028)	ND (0.0045)	ND (0.0065)	
	Cs-137	0.0081	0.010	0.0069	
February 9 th ,2020	Gross α	ND (0.51)	ND (3.6)	ND (2.1)	
rebluary 9 ^m ,2020	Gross β	ND (0.47)	ND (0.58)	ND (0.57)	
	H-3	730	620	650	
	Sr-90	0.0014	ND (0.0028)	ND (0.0055)	
	Cs-134	ND (0.0032)	ND (0.0045)	ND (0.0062)	
	Cs-137	0.011	0.015	0.012	
January 2 nd ,2020	Gross α	ND (0.70)	ND (3.0)	ND (2.4)	
January 2, 2020	Gross β	ND (0.46)	ND (0.64)	ND (0.51)	
	H-3	1,100	930	1,000	
	Sr-90	0.0021	ND (0.0028)	ND (0.0054)	
	Cs-134	ND (0.0025)	ND (0.0044)	ND (0.0066)	
	Cs-137	0.014	0.013	0.013	
December 1 st ,2019	Gross α	ND (0.63)	ND (3.6)	ND (2.1)	
	Gross β	ND (0.46)	ND (0.64)	ND (0.60)	
	H-3	830	720	750	
	Sr-90	0.0022	ND (0.0032)	ND (0.0053)	

 * ND: represents a value below the detection limit; values in () represent the detection limit.

Results of analysis on the seawater sampled near the discharge point (North side of Units 5 and 6 discharge channel)

		(Unit: Bq/L)
Date of sampling	Detected nuclides	Sampling point (South discharge channel)
March 12 th , 2020	Cs-134	ND (0.55)
*Sampled before discharge of purified groundwater.	Cs-137	ND (0.65)
	Gross β	12
	H-3	ND (1.5)
December 18 th , 2019	Cs-134	ND (0.61)
*Sampled before discharge of purified	Cs-137	ND (0.63)
	Gross β	15
groundwater.	H-3	ND (1.6)

(Reference)

(Unit: Bq/L)

Radionuclides	Operational Targets	Density Limit specified by the Reactor Regulation	World Health Organization (WHO) Guidelines for Drinking Water Quality
Cs-134	1	60	10
Cs-137	1	90	10
Gross α	—	_	_
Gross β	3 (1) *	_	_
H-3	1,500	60,000	10,000
Sr-90	_	30	10

% The operational target of Gross β is 1 Bq/L in the survey which is conducted once every ten days.

Results of analyses on the water quality of the groundwater pumped up for bypassing at Fukushima Daiichi NPS (made available by TEPCO prior to discharge)

			(Unit: Bq
Date of sampling		Analy	tical body
*Date of discharge	Detected nuclides	TEPCO	Japan Chemical Analysis Center
	Cs-134	ND (0.69)	ND (0.59)
March 19 th , 2020	Cs-137	ND (0.58)	ND (0.57)
*Discharged on March 28 th	Gross β	ND (0.67)	ND (0.55)
	H-3	130	130
	Cs-134	ND (0.50)	ND (0.54)
March 12 th , 2020	Cs-137	ND (0.68)	ND (0.53)
*Discharged on March 19 th	Gross β	ND (0.59)	ND (0.58)
March 19	H-3	120	130
	Cs-134	ND (0.62)	ND (0.54)
March 4 th , 2020	Cs-137	ND (0.70)	ND (0.58)
*Discharged on	Gross β	ND (0.65)	ND (0.49)
March 12 th	H-3	150	140
February 26 th , 2020 *Discharged on	Cs-134	ND (0.66)	ND (0.56)
	Cs-137	ND (0.60)	ND (0.55)
	Gross β	ND (0.58)	ND (0.64)
March 5 th	H-3	110	120
	Cs-134	ND (0.62)	ND (0.52)
February 27 th , 2020	Cs-137	ND (0.90)	ND (0.60)
*Discharged on	Gross β	ND (0.62)	ND (0.53)
February 19 th	H-3	130	130
	Cs-134	ND (0.52)	ND (0.59)
February 12 th , 2020	Cs-137	ND (0.53)	ND (0.44)
*Discharged on	Gross β	ND (0.63)	ND (0.67)
February 20 th	H-3	120	120
	Cs-134	ND (0.69)	ND (0.64)
February 5 th , 2020	Cs-137	ND (0.63)	ND (0.50)
*Discharged on	Gross β	ND (0.52)	ND (0.67)
February 13 th	H-3	120	120
	Cs-134	ND (0.51)	ND (0.54)
January 30 th , 2019	Cs-137	ND (0.58)	ND (0.52)
*Discharged on	Gross β	ND (0.67)	ND (0.52)
February 7 th	H-3	110	120
January 24 th , 2020	Cs-134	ND (0.60)	ND (0.57)

(Unit: <u>Bq/L</u>)

*Discharged on	Cs-137	ND (0.53)	ND (0.55)
February 1 st	Gross β	ND (0.67)	ND (0.63)
	H-3	110	120
	Cs-134	ND (0.76)	ND (0.50)
January 17 th , 2020	Cs-137	ND (0.63)	ND (0.52)
*Discharged on January 25 th	Gross β	ND (0.65)	ND (0.61)
January 25	H-3	120	130
	Cs-134	ND (0.62)	ND (0.45)
January 14 th , 2020	Cs-137	ND (0.68)	ND (0.56)
*Discharged on	Gross β	ND (0.56)	ND (0.55)
January 22 nd	H-3	120	130
	Cs-134	ND (0.65)	ND (0.59)
January 6 th , 2020	Cs-137	ND (0.58)	ND (0.42)
*Discharged on January 15 th	Gross β	ND (0.65)	ND (0.55)
January 15	H-3	130	130
	Cs-134	ND (0.67)	ND (0.71)
December 27 th , 2019	Cs-137	ND (0.70)	ND (0.77)
*Discharged on	Gross β	ND (0.59)	ND (0.31)
January 11 th	H-3	140	150

- * * ND: represents a value below the detection limit; values in () represent the detection limit
- * In order to ensure the results, Japan Chemical Analysis Center, a third-party organization, has also conducted an analysis and verified the radiation level of the sampled water.

Result of detailed analyses conducted by TEPCO, JAEA, and Japan Chemical Analysis Center (In order to confirm the validity of analysis, the Government of Japan also requests JAEA; and TEPCO requests Japan Chemical Analysis Center to conduct independent analyses)

				(Unit: Bq/L)	
		Analytical body			
Date of sampling	Detected nuclides	JAEA	TEPCO	Japan Chemical Analysis Center	
	Cs-134	ND (0.0024)	ND (0.0044)	ND (0.0070)	
	Cs-137	ND (0.0021)	ND (0.0041)	ND (0.0054)	
February 5 th ,	Gross α	ND (0.62)	ND (3.6)	ND (2.1)	
2020	Gross β	ND (0.46)	ND (0.62)	ND (0.61)	
	H-3	130	110	120	
	Sr-90	ND (0.0010)	ND (0.0014)	ND (0.0057)	
	Cs-134	ND (0.0032)	ND (0.0047)	ND (0.0066)	
	Cs-137	ND (0.0024)	ND (0.0041)	ND (0.0051)	
January 6 th ,	Gross α	ND (0.53)	ND (3.1)	ND (2.4)	
2020	Gross β	ND (0.46)	ND (0.65)	ND (0.59)	
	H-3	150	140	150	
	Sr-90	ND (0.0011)	ND (0.0014)	ND (0.0055)	
	Cs-134	ND (0.0029)	ND (0.0049)	ND (0.0064)	
	Cs-137	ND (0.0023)	ND (0.0041)	ND (0.0039)	
December 5 th ,	Gross α	ND (0.51)	ND (3.9)	ND (2.1)	
2019	Gross β	ND (0.47)	ND (0.64)	ND (0.59)	
	H-3	200	170	170	
	Sr-90	ND (0.0011)	ND (0.0017)	ND (0.0059)	

 * ND: represents a value below the detection limit; values in () represent the detection limit.

Results of analyses on the seawater sampled near the discharge point (Around South Discharge Channel)

(Unit:	Bq/L)

Date of sampling ※conducted four times a year	Detected nuclides	Sampling point (South discharge channel)	
March 12 th , 2020	Cs-134	ND (0.79)	
	Cs-137	ND (0.67)	
	Gross β	12	
	H-3	ND (1.5)	
December 18 th , 2019	Cs-134	ND (0.76)	
	Cs-137	ND (0.67)	
	Gross β	13	
	H-3	8.5	

(Reference)

(Unit: Bq/L)

Radionuclides	Operational Targets	Density Limit specified by the Reactor Regulation	World Health Organization (WHO) Guidelines for Drinking Water Quality
Cs-134	1	60	10
Cs-137	1	90	10
Gross α	_	_	_
Gross β	5 (1) *	_	_
H-3	1,500	60,000	10,000
Sr-90		30	10

% The operational target of Gross β is 1 Bq/L in the survey which is conducted once every ten days.