Information (17:00), November 25, 2020

To All Missions (Embassies, Consular posts and International Organizations in Japan)

Report on the discharge record and the seawater monitoring results at Fukushima Daiichi Nuclear Power Station during October

The Ministry of Foreign Affairs wishes to provide all international Missions in Japan with a report on the discharge record and seawater monitoring results with regard to groundwater pumped from the subdrain and groundwater drain systems, as well as, bypassing groundwater pumped during the month of October at Fukushima Daiichi Nuclear Power Station (NPS).

1. Summary of decommissioning and contaminated water management

In October, the summary of monthly progress on decommissioning and contaminated water management of TEPCO's Fukushima Daiichi NPS was issued shown in Appendix 1. For more information, please see the following URL: <u>https://www.meti.go.jp/english/earthquake/nuclear/decommissioning/pdf/mp202009.pdf</u>

2. Subdrain and Groundwater Drain Systems

In October, purified groundwater pumped from the subdrain and groundwater drain systems was discharged on the dates shown in Appendix 2. Prior to every discharge, an analysis on the quality of the purified groundwater to be discharged was conducted by Tokyo Electric Power Company (TEPCO) and the results were announced.

All the test results during the month of October have confirmed that the radiation levels of sampled water were substantially below the operational targets set by TEPCO (these operational targets are well below the density limit specified by the Reactor Regulation). The results of these analyses were also confirmed by third-party organization (Tohoku Ryokka Kankyohozen Co.).

In addition, TEPCO and Japan Atomic Energy Agency (JAEA), at the request of the Government of Japan, regularly conduct more detailed analyses on the purified groundwater. The results of JAEA's latest analyses confirmed that TEPCO's analyses were accurate and verified that the radiation levels of sampled groundwater was substantially below the operational target (see Appendix 3).

Moreover, TEPCO publishes the results of analyses conducted on seawater sampled during the discharge operation at the nearest seawater sampling post from the discharge point (see Appendix 4). The results show that the radiation levels of seawater remain lower than the density limit specified by the Reactor Regulation and significant change in the radioactivity has not been observed.

3. Groundwater Bypassing

In October, the pumped bypassing groundwater was discharged on the dates shown in Appendix 5. Prior to every discharge, an analysis on the quality of the groundwater to be discharged was conducted by TEPCO and the results were announced.

All the test results during the month of October have confirmed that the radiation levels of sampled water were substantially below the operational targets set by TEPCO (these operational targets are well below the density limit specified by the Reactor Regulation). The results of these analyses were also confirmed by Japan Chemical Analysis Center.

In addition, TEPCO and JAEA, at the request of the Government of Japan, regularly conduct more detailed analyses on the groundwater. The results of JAEA's latest analyses confirmed that TEPCO's analyses were accurate and verified that the radiation levels of the sampled groundwater were substantially below the operational target (see Appendix 6).

Moreover, TEPCO publishes analysis results on seawater sampled during the discharge operation at the nearest seawater sampling post from the discharge point (see Appendix 7). The result shows that the radiation levels in seawater remain lower than the density limit specified by the Reactor Regulation and significant change in the radioactivity has not been observed. The analysis had been conducted once a month until March 2017. Since April 2017, it is conducted four times a year because there has been no significant fluctuation in the concentration of radioactive materials in the sea water, and no influence on the surrounding environment has been confirmed.

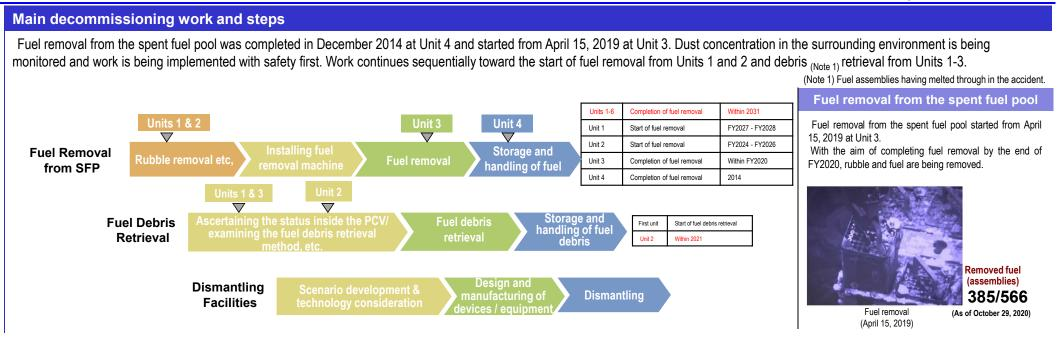
The sampling process for analyses conducted this month is the same as the one conducted in the information disseminated last month. Results of the analyses are shown in the attached appendices:

(For further information, please contact TEPCO at (Tel: 03-6373-1111) or refer to the TEPCO's website: http://www.tepco.co.jp/en/nu/fukushima-np/handouts/index-e.html)

Contact: International Nuclear Cooperation Division, Ministry of Foreign Affairs, Tel 03-5501-8227

Appendix 1

Outline of Decommissioning and Contaminated Water Management



Contaminated water management - three efforts -

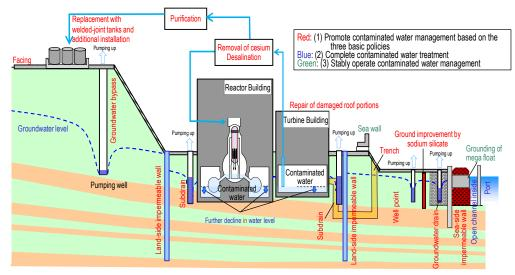
- (1) Efforts to promote contaminated water management based on the three basic policies ① "Remove" the source of water contamination ② "Redirect" fresh water from contaminated areas ③ "Retain" contaminated water from leakage
- Strontium reduced water from other equipment is being re-treated in the multi-nuclide removal equipment (ALPS) and stored in welded-joint tanks.
- Multi-layered contaminated water management measures, including land-side impermeable walls and subdrains, have stabilized the groundwater at a low level and the increased contaminated water generated during rainfall is being suppressed by repairing damaged portions of building roofs, facing onsite, etc. Through these measures, the generation of contaminated water was reduced from approx. 540 m³/day (in May FY2014) to approx. 180 m³/day (in FY2019).
- Measures continue to further suppress the generation of contaminated water to approx. 150 m³/day within FY2020 and 100 m³/day or less within 2025.

(2) Efforts to complete contaminated water treatment

- To lower the contaminated water levels in buildings as planned, work to install an additional contaminated water transfer equipment is underway. At present, the floor surface exposure condition can be maintained except for the Unit 1-3 Reactor Buildings, Process Main Building and the High Temperature Incinerator Building.
- Treatment of contaminated water in buildings will be completed within 2020, excluding Unit 1-3 Reactor Buildings, Process Main Building and High-Temperature Incinerator Building. For Reactor Buildings, the amount of contaminated water there will be reduced from the level at the end of 2020 during the period FY2022-2024.
- For Zeolite sandbags on the basement floors of the Process Main Building and High-Temperature Incinerator Building, measures to reduce the radiation dose are being examined with stabilization in mind.

(3) Efforts to stably operate contaminated water management

 To prepare for tsunamis, measures including closing building openings, installing sea walls are being implemented. For heavy rain, sandbags are being installed to suppress direct inflow into buildings while work to enhance drainage channels and other measures are being implemented as planned.



Progress Status and Future Challenges of the Mid-and-Long-Term Roadmap toward Decommissioning of TEPCO Holdings Fukushima Daiichi Nuclear Power Station (Outline)

Progress status

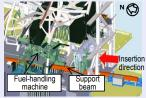
♦ The temperatures of the Reactor Pressure Vessel (RPV) and Primary Containment Vessel (PCV) of Units 1-3 have been maintained within the range of approx. 25-35°C^{*1} over the past month. There was no significant change in the concentration of radioactive materials newly released from Reactor

Buildings into the air². It was concluded that the comprehensive cold shutdown condition had been maintained.

Unit 1 Installation of supports for the fuel-handling machine completed

Among the measures to prevent and alleviate rubble falling, work to install supports to the Unit 1 fuel handling machine started from October 6 and was completed by October 23.

Before the installation, a mock-up of the work environment was set up and training using the actual machine was provided to fully prepare for the work. Work continues to install the supports for the overhead crane and proceed steadily with safety first, toward installing the large cover at the end of FY2023.





<Image of insertion of support for the fuel-handling machine>

Unit 2 Investigation into deposits inside the PCV penetration

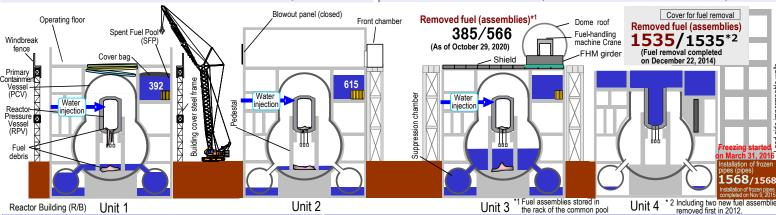
As a preparatory stage for the PCV inside investigation and the trial retrieval, a test to contact deposits in the penetration (X-6 penetration) was conducted on October 28.

It was confirmed that the shape of deposits had changed and no deposit was fixed in the penetration. Based on the information of deposit distribution to be obtained by the planned 3D scan investigation on October 30 and using the information collected in this investigation, procedures to remove deposits in the penetration will be examined.



<Mockup of the contact investigation unit>





Reduction of radioactive materials concentration confirmed by the test to verify the secondary treatment performance of the ALPS-treated water

Among the tank areas where treatment was conducted from September 15, analysis of the main seven nuclides and Strontium 89 in water sampled before and after the secondary treatment was completed for the area of high concentration (J1-C area; the sum of the ratios of the concentrations required by law: 3,791). The results showed that the concentration of radioactive materials was reduced after the secondary treatment (sample tank) compared to that before the secondary treatment (ALPS equipment inlet).

(the sum of the concentration required by law of the main sever nuclides and Strontium 89:

[before] $2,188 \rightarrow$ [after] 0.15)

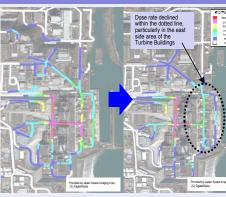
Work continues to conduct the same analysis and evaluation of the remaining nuclides that must be removed (54 nuclides), radiocarbon and tritium and for the tank area of low concentration (J1-G area; the sum of the ratios of the concentrations required by law: 153).

Radiation dose reduction confirmed onsite of the Fukushima Daiichi NPS

Measures to reduce the radiation dose are being implemented sequentially from areas with many workers by decontamination, shielding and other methods.

Improvement during the recent half year includes, by the progress of work such as facing and rubble removal, the average dose rate around Units 1-4 in the first half of FY2020 declined by about 40-50% and 15-30% from the previous measurement value (December 2019) in areas 2.5 and 8.5m above sea level respectively.

The labor environment and reduction in radiation risks to the surrounding environment will continue steadily.



<Measured in August 2018> <Measured in August 2020>

* 1 The values varied somewhat, depending on the unit and location of the thermometer.

- * 2 In September 2020, the radiation exposure dose due to the release of radioactive materials from the Unit 1-4 Reactor Buildings was evaluated at less than 0.00007 mSv/year at the site boundary. The annual radiation dose from natural radiation is approx. 2.1 mSv/year (average in Japan).
 - annuai raulation uose from natural raulation is approx. 2.1 mSv/year (average in Japan).

Unit 3 Resumption of fuel removal toward completion at the end of FY2020

Fuel removal, which had been suspended due to the damage to the fuel-handling machine mast cable (occurred on September 2), resumed from October 8.

On October 23, a lifting test was conducted for three assemblies with a deformed handle, which previous tests confirmed as impossible to lift. The result showed that one of them could be lifted several centimeters from the fuel rack.

For the remaining two assemblies that could not be lifted, after trying to remove rubble over the top using a rubble removal tool, another lifting test will be conducted.



<Fuel lifting test>

Operation of the Unit 2 contaminated water transfer equipment started

Toward completing the treatment of contaminated water in buildings within 2020, work to install an additional contaminated water transfer equipment is underway. Operation of the transfer equipment (System A) started on October 8 for the Unit 2 Turbine Building and the Radioactive Waste Treatment Building, whereupon the floor surface exposure condition can be maintained except for the Unit 1-3 Reactor Buildings, Process Main Building and the High Temperature Incinerator Building.

Work continues to install the permanent pump on the System B side.

Publication of the Technical Strategic Plan 2020

The Nuclear Damage Compensation and Decommissioning Facilitation Corporation (NDF) made and published the "Technical Strategic Plan 2020 for Decommissioning of the Fukushima Daiichi Nuclear Power Station of Tokyo Electric Power Company Holdings, Inc" on October 6, aiming to provide a firm technical basis for the government's "Mid- andong-term Roadmap" and to serve as an aid for smooth and steady implementation of decommissioning and achievement of targets of the risk reduction map.

This plan defines the concept of how to ensure safety in which perspectives in terms of the safety and operator are reflected in the decommissioning, and describes about the setting of requirements (boundary conditions) in association with the further expanded fuel debris retrieval and an enhanced management system for R&D. Results of analyses on the quality of the purified groundwater pumped from the subdrain and groundwater drain systems at Fukushima Daiichi NPS (made available by TEPCO prior to discharge)

			(Unit: Bq/L	
		Analyti	Analytical body	
Date of sampling *Date of discharge	Detected nuclides	TEPCO	Third-party organization	
	Cs-134	ND (0.56)	ND (0.70)	
October 26 th , 2020	Cs-137	ND (0.65)	ND (0.66)	
*Discharged on October 31 st	Gross β	ND (2.0)	ND (0.39)	
October 31	H-3	1,000	1,100	
	Cs-134	ND (0.68)	ND (0.53)	
October 25 th , 2020	Cs-137	ND (0.60)	ND (0.61)	
*Discharged on	Gross β	ND (2.1)	ND (0.36)	
October 30 th	H-3	1,000	1,100	
	Cs-134	ND (0.64)	ND (0.74)	
October 24 th , 2020	Cs-137	ND (0.69)	ND (0.54)	
*Discharged on	Gross β	ND (1.8)	ND (0.36)	
October 29 th	H-3	950	1,000	
	Cs-134	ND (0.91)	ND (0.67)	
October 23 rd , 2020	Cs-137	ND (0.65)	ND (0.54)	
*Discharged on	Gross β	ND (1.8)	ND (0.36)	
October 28 th	H-3	950	990	
	Cs-134	ND (0.49)	ND (0.65)	
October 22 nd , 2020	Cs-137	ND (0.60)	ND (0.66)	
*Discharged on	Gross β	ND (1.6)	ND (0.35)	
October 27 th	H-3	850	900	
	Cs-134	ND (0.56)	ND (0.46)	
October 21 st , 2020	Cs-137	ND (0.6)	ND (0.58)	
*Discharged on October 26 th	Gross β	ND (1.9)	ND (0.34)	
October 20	H-3	860	920	
	Cs-134	ND (0.82)	ND (0.74)	
October 20 th , 2020	Cs-137	ND (0.69)	ND (0.51)	
*Discharged on October 25 th	Gross β	ND (1.7)	0.4	
October 25"	H-3	830	880	
	Cs-134	ND (0.63)	ND (0.53)	
October 19 th , 2020	Cs-137	ND (0.68)	ND (0.71)	
*Discharged on	Gross β	ND (0.54)	ND (0.34)	
October 24 th	H-3	780	840	

(Unit[.] Ba/L)

			1
October 18 th , 2020	Cs-134	ND (0.55)	ND (0.57)
	Cs-137	ND (0.73)	ND (0.58)
*Discharged on October 23 rd	Gross β	ND (2.0)	ND (0.32)
	H-3	780	830
Ostabar 47th 0000	Cs-134	ND (0.53)	ND (0.69)
October 17 th , 2020	Cs-137	ND (0.73)	ND (0.61)
*Discharged on October 22 nd	Gross β	ND (1.6)	ND (0.38)
0010001 22	H-3	740	790
	Cs-134	ND (0.76)	ND (0.69)
October 16 th , 2020	Cs-137	ND (0.65)	ND (0.72)
*Discharged on October 21 st	Gross β	ND (1.9)	ND (0.38)
October 21 st	H-3	770	820
	Cs-134	ND (0.79)	ND (0.56)
October 15 th , 2020	Cs-137	ND (0.69)	ND (0.81)
*Discharged on	Gross β	ND (2.0)	ND (0.39)
October 20 th	H-3	810	860
	Cs-134	ND (0.73)	ND (0.65)
October 14 th , 2020	Cs-137	ND (0.65)	ND (0.61)
*Discharged on	Gross β	ND (1.9)	ND (0.41)
October 19 th	H-3	760	810
October 13 th , 2020	Cs-134	ND (0.82)	ND (0.59)
	Cs-137	ND (0.69)	ND (0.66)
*Discharged on	Gross β	ND (1.7)	ND (0.37)
October 18 th	H-3	810	820
	Cs-134	ND (0.68)	ND (0.57)
October 12 th , 2020	Cs-137	ND (0.73)	ND (0.61)
*Discharged on	Gross β	ND (1.8)	ND (0.39)
October 17 th	H-3	770	820
	Cs-134	ND (0.64)	ND (0.65)
October 11 th , 2020	Cs-137	ND (0.65)	ND (0.69)
*Discharged on	Gross β	ND (0.03)	ND (0.35)
October 16 th	H-3	800	870
	Cs-134		
October 10 th , 2020	Cs-134	ND (0.82)	ND (0.46)
*Discharged on	Gross β	ND (0.60)	ND (0.54)
October 15 th	H-3	ND (1.8) 860	ND (0.37) 920
	Cs-134		
October 9 th , 2020	Cs-134 Cs-137	ND (0.76)	ND (0.72)
*Discharged on		ND (0.47)	ND (0.61)
October 14 th	Gross β	ND (0.65)	ND (0.39)
	H-3	860	920
October 8 th , 2020	Cs-134	ND (0.76)	ND (0.50)
*Discharged on	Cs-137	ND (0.65)	ND (0.61)
October 13 th	Gross β	ND (2.0)	ND (0.48)

	H-3	850	910
	Cs-134	ND (0.72)	ND (0.74)
October 7 th , 2020	Cs-137	ND (0.54)	ND (0.71)
*Discharged on	Gross β	ND (1.8)	ND (0.37)
October 12 th	H-3	860	910
	Cs-134	ND (0.53)	ND (0.66)
October 6 th , 2020	Cs-137	ND (0.65)	ND (0.61)
*Discharged on	Gross β	ND (1.9)	ND (0.35)
October 11 th	H-3	810	860
	Cs-134	ND (0.88)	ND (0.61)
October 5 th , 2020	Cs-137	ND (0.60)	ND (0.63)
*Discharged on October 10 th	Gross β	ND (1.8)	ND (0.34)
	H-3	900	960
	Cs-134	ND (0.53)	ND (0.66)
October 4 th , 2020	Cs-137	ND (0.69)	ND (0.63)
*Discharged on	Gross β	ND (1.8)	ND (0.38)
October 9 th	H-3	950	1,000
	Cs-134	ND (0.72)	ND (0.70)
October 3 rd , 2020	Cs-137	ND (0.47)	ND (0.61)
*Discharged on	Gross β	ND (1.9)	ND (0.39)
October 8 th	H-3	950	1,000
	Cs-134	ND (0.57)	ND (0.57)
October 2 nd , 2020	Cs-137	ND (0.54)	ND (0.71)
*Discharged on	Gross β	ND (1.6)	ND (0.36)
October 7 th	H-3	970	1,000
	Cs-134	ND (0.64)	ND (0.50)
October 1 st , 2020	Cs-137	ND (0.73)	ND (0.61)
*Discharged on	Gross β	ND (0.64)	ND (0.39)
October 6 th	H-3	760	780
	Cs-134	ND (0.67)	ND (0.63)
September 30 th , 2020	Cs-137	ND (0.60)	ND (0.42)
*Discharged on	Gross β	ND (1.9)	ND (0.29)
October 5 th	H-3	680	720
	Cs-134	ND (0.70)	ND (0.61)
September 29 th , 2020	Cs-137	ND (0.77)	ND (0.58)
*Discharged on	Gross β	ND (1.9)	0.32
October 4 th	H-3	720	770
	Cs-134	ND (0.75)	ND (0.55)
September 28 th , 2020	Cs-137	ND (0.60)	ND (0.61)
*Discharged on	Gross β	ND (0.65)	0.32
October 3 rd	H-3	910	960
September 27 th , 2020	Cs-134	ND (0.61)	ND (0.60)
*Discharged on	Cs-137	ND (0.69)	ND (0.54)

October 2 nd	Gross β	ND (1.7)	ND (0.31)
	H-3	960	1,000
	Cs-134	ND (0.57)	ND (0.57)
September 26 th , 2020	Cs-137	ND (0.54)	ND (0.66)
*Discharged on October 1 st	Gross β	ND (2.1)	ND (0.35)
	H-3	860	960

- * * ND: represents a value below the detection limit; values in () represent the detection limit.
- * In order to ensure the results, third-party organizations have also conducted an analysis and verified the radiation level of the sampled water.
- * Third-party organization : Tohoku Ryokka Kankyohozen Co., Ltd

Result of detailed analyses conducted by TEPCO, JAEA, and Japan Chemical Analysis Center (In order to confirm the validity of analysis, the Government of Japan also requests JAEA; and TEPCO requests Japan Chemical Analysis Center to conduct independent analyses)

				(Unit: Bq/L)
Date of sampling	Detected	Analytical body		
	nuclides	JAEA	TEPCO	Japan Chemical Analysis Center
	Cs-134	ND (0.0027)	ND (0.0045)	ND (0.0061)
	Cs-137	0.016	0.015	0.019
September 1 st ,2020	Gross α	ND (0.62)	ND (3.0)	ND (1.9)
September 14,2020	Gross β	ND (0.47)	ND (0.64)	ND (0.56)
	H-3	990	870	900
	Sr-90	0.0039	0.0054	0.0097

 * ND: represents a value below the detection limit; values in () represent the detection limit.

Results of analysis on the seawater sampled near the discharge point (North side of Units 5 and 6 discharge channel)

(Unit:	Bq/L)
--------	------	---

Date of sampling	Detected nuclides	Sampling point (South discharge channel)
September 3 rd , 2020	Cs-134	ND (0.73)
*O a manufa at la a fama	Cs-137	ND (0.50)
*Sampled before discharge of purified	Gross β	10
groundwater.	H-3	ND (0.82)

(Reference)

(Unit: Bq/L)

Radionuclides	Operational Targets	Density Limit specified by the Reactor Regulation	World Health Organization (WHO) Guidelines for Drinking Water Quality
Cs-134	1	60	10
Cs-137	1	90	10
Gross α	_	-	_
Gross β	3 (1) *	_	_
H-3	1,500	60,000	10,000
Sr-90	_	30	10

% The operational target of Gross β is 1 Bq/L in the survey which is conducted once every ten days.

Results of analyses on the water quality of the groundwater pumped up for bypassing at Fukushima Daiichi NPS (made available by TEPCO prior to discharge)

			(Unit: Bq/L
Date of sampling		Analytical body	
*Date of discharge	Detected nuclides	TEPCO	Japan Chemical Analysis Center
	Cs-134	ND (0.56)	ND (0.45)
October 23 rd , 2020	Cs-137	ND (0.73)	ND (0.43)
*Discharged on October 31 st	Gross β	ND (0.69)	ND (0.64)
October 31-	H-3	130	140
	Cs-134	ND (0.63)	ND (0.45)
October 7 th , 2020	Cs-137	ND (0.73)	ND (0.45)
*Discharged on	Gross β	ND (0.76)	ND (0.57)
October 15 th	H-3	140	140
	Cs-134	ND (0.64)	ND (0.53)
September 28 th , 2020	Cs-137	ND (0.60)	ND (0.43)
*Discharged on October 6 th	Gross β	ND (0.55)	ND (0.63)
	H-3	90	88
	Cs-134	ND (0.66)	ND (0.46)
September 23 rd , 2020	Cs-137	ND (0.54)	ND (0.57)
*Discharged on October 1 st	Gross β	ND (0.63)	ND (0.58)
	H-3	86	85

* * ND: represents a value below the detection limit; values in () represent the detection limit

* In order to ensure the results, Japan Chemical Analysis Center, a third-party organization, has also conducted an analysis and verified the radiation level of the sampled water.

Result of detailed analyses conducted by TEPCO, JAEA, and Japan Chemical Analysis Center (In order to confirm the validity of analysis, the Government of Japan also requests JAEA; and TEPCO requests Japan Chemical Analysis Center to conduct independent analyses)

				(Unit: Bq/L)
		Analytical body		
Date of sampling	Detected nuclides	JAEA	TEPCO	Japan Chemical Analysis Center
	Cs-134	ND (0.0024)	ND (0.0044)	ND (0.0059)
	Cs-137	ND (0.0020)	ND (0.0040)	ND (0.0048)
September 2 nd ,	Gross α	ND (0.54)	ND (3.0)	ND (1.9)
2020	Gross β	ND (0.48)	ND (0.67)	ND (0.60)
	H-3	110	100	110
	Sr-90	0.0011	ND (0.0014)	ND (0.0050)

 * ND: represents a value below the detection limit; values in () represent the detection limit.

Results of analyses on the seawater sampled near the discharge point (Around South Discharge Channel)

		(Unit: Bq/L)
Date of sampling ※conducted four times a year	Detected nuclides	Sampling point (South discharge channel)
September 3 rd , 2020	Cs-134	ND (0.85)
	Cs-137	ND (0.65)
	Gross β	13
	H-3	ND (0.82)

(Reference)	(Unit: Bq/L)		
Radionuclides	Operational Targets	Density Limit specified by the Reactor Regulation	World Health Organization (WHO) Guidelines for Drinking Water Quality
Cs-134	1	60	10
Cs-137	1	90	10
Gross α	_	_	_
Gross β	5 (1) *	_	_
H-3	1,500	60,000	10,000
Sr-90	_	30	10

% The operational target of Gross β is 1 Bq/L in the survey which is conducted once every ten days.